

Thank you for the purchase of your Hydropot™. You're about to grow anything in the most efficient, self-contained hydroponic growing

Unscrew and remove the cap from the tank. Inside the tank you will find start-up nutrient solution. Put the tank aside.


Screw tank cap back on, and make sure it's snug (don't over tighten!). Attach the pot hose to the tank cap, push down lightly, it clips on. (to remove—pull up on the hose clip).

Place the pot on the tank, lining up the lugs and twist to lock onto the tank.

Using a separate one(1) gallon container, mix the nutrient solution with 1-gallon of water. Pour in your growing medium (shown is Leca, a clay balls medium) to approximately 3 inches (76mm) from the top of the Hydropot™. You can use your own growing medium of choice.

With no water in the Hydropot™, turn on the Hydropot™ and pour in the one-gallon of your mixed nutrient solution into the pot. In a few moments your Hydropot™ will begin to breathe; you will see bubbles at the top of your growing medium. Do not overfill your Hydropot™. The Hydropot[™] tank only holds a maximum 1.45 gallons.

Make a hole for your plant and make sure the 'root ball' is completely submerged in the growing medium. Turn on your Hydropot™ and you are growing anything...anywhere!



A step-by-step video is available online at:

To drain and change your water:

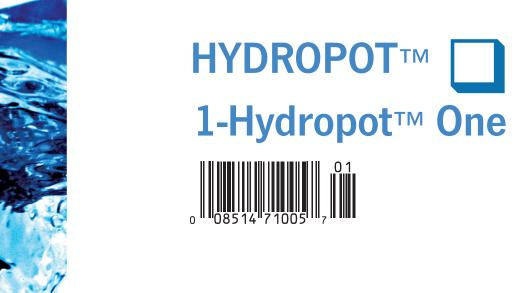
would like to drain.

http://hydropotbyrebco.com/how-it-works/

Unscrew the drain plug in the side of the water tank.

Turn on the HydropotTM, pointing toward the direction you

The world's only self-contained growing machine!



HYDROPOT™ KIT 1-Hydropot™ One with Solar Panel Kit




The Amazing •

HYDROPOT

Grow Anything.... Anywhere

www.TheAmazingHydropot.com





Hydropot[™] is invented and manufactured by: REBco Enterprises, Inc., based in Sacramento, CA, USA www.HydropotbyREBco.com


Parts manufactured in China Assembled in U.S.A U.S. Patent Pending#: 12/489,433

Hydropot™ One includes: 5 gal. /18.92 liter pot 1.5 gal. /5.67 liter tank 12v AC/12v DC power supply Inventor by Reb Bieber, looking for a better way to grow, knew that plants need oxygen and nutrients. He dedicated

everything he had and five years to create the most efficient and best growing system in the world, the Hydropot™. The Hydropot[™] is so unique and amazing it's patented in the U.S.

Reb's mission is to help feed the world's starving. REBco donates 100% of your purchase profits of a Hydropot™ to GrowAnything.org. Help us solve global starvation by making it possible to grow anything...anywhere.

Join the cause at www.GrowAnything.org



GrowAnything Foundation, of the profits to the HydropotTM donates 100%







The world's only self-contained growing machine!



Hydropot[™] donates 100% of the profits to the **GrowAnything Foundation,** to solve world starvation.



HYDROPOT™ KIT 1-Hydropot™ One with Solar Panel Kit





www.TheAmazingHydropot.com

The Hydropot™ reinvents hydroponic growing!

Simple & easy to use!

Put it inside or outside and grow anything...anywhere!

Feeds your plant nutrients and oxygen at the same time!

So efficient, the Hydropot™ can run on a solar panel (Available in the Hydropot™ kit, or sold separately)

Grow with Leca and with coco-fiber, or medium of your choice! (Hydropot[™] suggests 80% Leca & 20% coco-fiber)